FCEG by the Numbers: January 2020

These charts provide a visual summary of the growth and impact of The Friends of Cycling in Elk Grove (FCEG) on the community since the non-profit bike advocacy's incorporation with the State of Illinois in 2012. FCEG became a recognized 501(c)(3) charity in 2014. Please contact FCEG at <a href="mailto:equation-equat

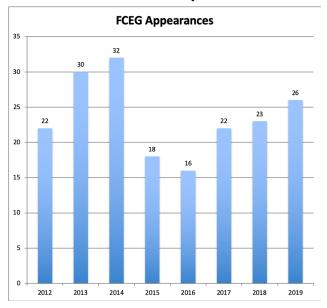
Membership

The number of membership transactions, by year.



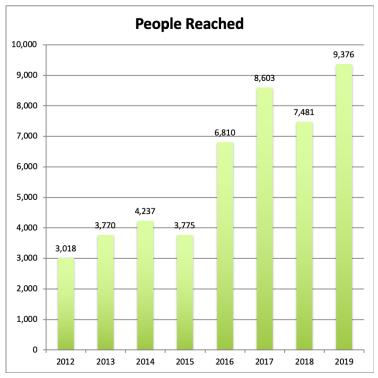
Appearances/Events

The number of bike advocacy events that FCEG was present at, by year.



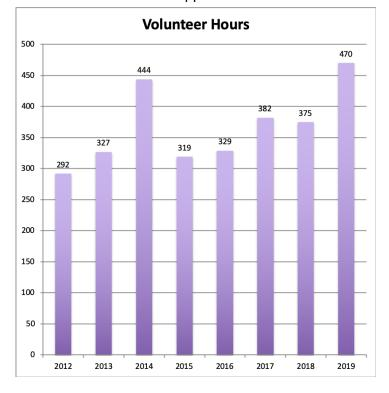
People Reached

The estimated number of people that FCEG volunteers connected with at events, by year.



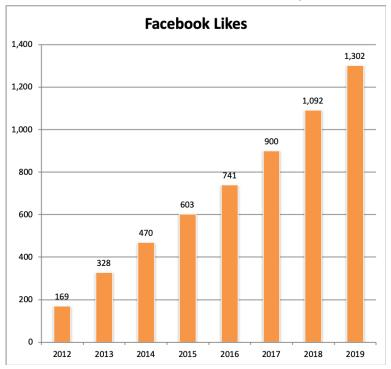
Volunteer Hours

The number of hours of support that FCEG received from volunteers, by year.



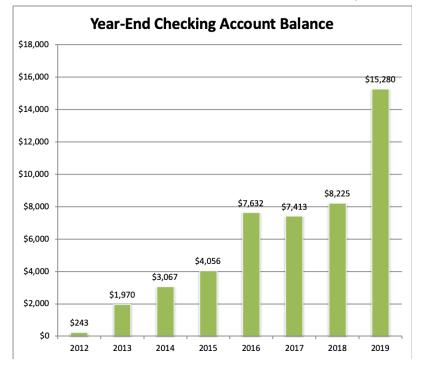
Facebook Likes

The number of likes on FCEG's Facebook page at the end of each year.



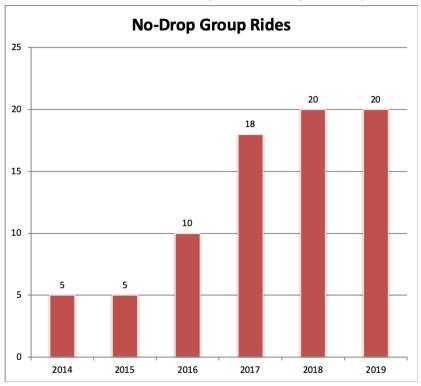
Checking Account Balance

The balance in FCEG's checking account at the end of each year. Note that we've not made some of our usual annual contributions or purchases yet for 2020.



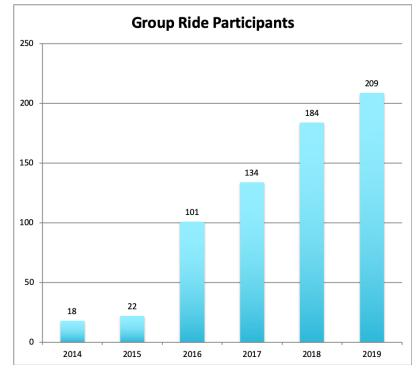
No-Drop Group Rides

The number of no-drop, casual group rides organized by FCEG, by year.



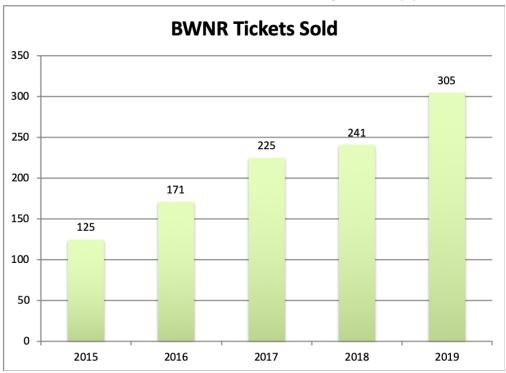
Group Ride Participants

The number of individuals that participated in FCEG social group rides, by year.



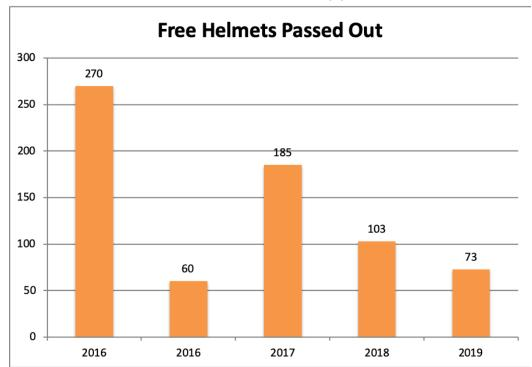
Busse Woods Night Ride Tickets Sold

The number of tickets sold for the Busse Woods Night Ride, by year.



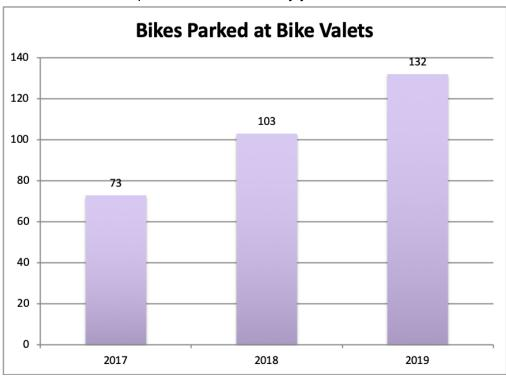
Free Helmets

The number of helmets passed out at Pit Stops, by year.



Bike Valets

The number of bikes parked at bike valets, by year.



Rear Blinkers

The number of rear blinkers passed out at our bike valets. 2019: 45